

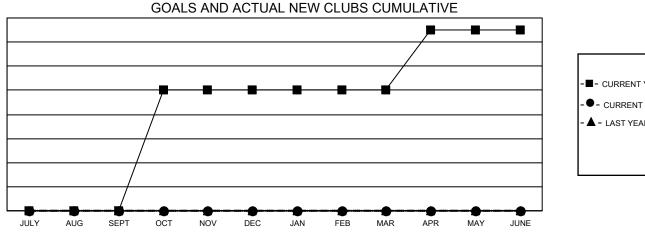
## GAT MONTHLY MEMBERSHIP PROGRESS REPORT

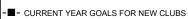
Multiple District C

Results as of: 2/28/2023

LOCATION: ALBERTA

Clubs				Members				
RESULTS FOR 2022-2023				RESULTS FOR 2022-2023				
QUARTER	NEW CLUB GOAL	NEW CLUBS	DROPPED CLUBS	QUARTER	MEMBER GROWTH NET GOAL	MEMBER GROWTH ACTUAL	DROPPED MEMBERS ACTUAL (including transfers)	
JULY/AUG/SEPT	0	0	1	JULY/AUG/SE	PT 40	63	87	
OCT/NOV/DEC	2	0	0	OCT/NOV/DEC	c 60	89	144	
JAN/FEB/MAR	0	0	0	JAN/FEB/MAR	50	61	56	
APR/MAY/JUNE	1	0	0	APR/MAY/JUN	IE 60	0	0	

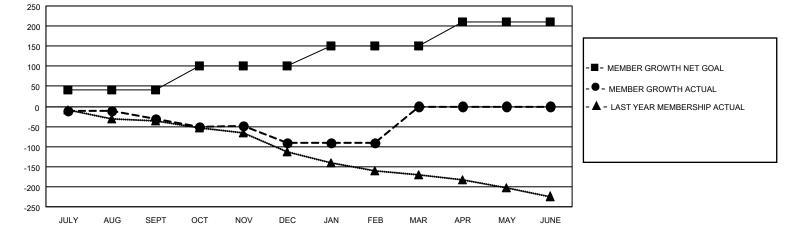




● - CURRENT YEAR ACTUAL NEW CLUBS

▲ - LAST YEAR ACTUAL NEW CLUBS

GOALS AND ACTUAL MEMBERS CUMULATIVE



DROPPED CLUBS: 1		69 CLUBS OF 176 ADDED 1 OR	GENDER DISTRIBUTION	
		MORE NEW MEMBERS	MALE	2,313 (68.33%)
			FEMALE	1,072 (31.67%)
DROPPED MEMBERS			NON BINARY	0 (0.00%)
DECEASED	38		PREFER NOT TO ANSWER	0 (0.00%)
CLUB CANCELLED	0			583
OTHER	249	CLICK HERE FOR CUMULATIVE	TOTAL FAMILY UNIT MEMBERS	505
TOTAL	287	MEMBERSHIP DATA	FAMILY MEMBERS PAYING HAL DUES	F 297